BARON NEW ASIA FUND®



March 31, 2024

Institutional Shares (BNAIX)

CUSIP 06828M595

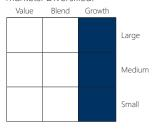


Portfolio Manager

Michael Kass joined Baron Capital in 2007 and was named portfolio manager of Baron International Growth Fund in 2008, Baron Emerging Markets Fund in 2010, and Baron New Asia Fund in 2021. He has 37 years of research experience. Anuj Aggarwal joined Baron Capital in 2012 as a research analyst and was promoted to assistant portfolio manager of Baron Emerging Markets Fund in 2020 and portfolio manager of Baron New Asia Fund in 2021. He has 16 years of research experience.

Investment Strategy

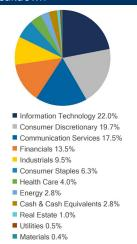
The Fund primarily holds companies of all sizes with significant growth potential located in Asia. The portfolio managers' approach emphasizes securities in developing Asian markets, including frontier markets. Diversified.



Inception Date	July 30, 2021		
Net Assets	\$4.64 million		
# of Issuers / % of Net Assets	72 / 97.2%		
Turnover (2 Year Average)	47.92%		
Active Share	68.1%		
Median Market Cap²	\$16.61 billion		
Weighted Average Market Cap ²	\$127.47 billion		
As of FYE 12/31/2023			
Gross Expense Ratio	6.93%		
Less: Reimbursement of Expenses by Adviser	(5.73)%		
Net Expense Ratio	1.20%		

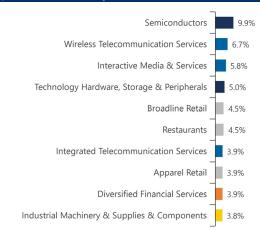
% of Net Assets Taiwan Semiconductor Manufacturing Company 82 Limited Bharti Airtel Limited 6.7 Samsung Electronics Co., Ltd. 5.0 Tencent Holdings Limited 3.9 Trent Limited 3.9 Jio Financial Services Limited 3.9 Zomato Limited 3.5 Reliance Industries Limited 2.8 Indus Towers Limited 2.6 Godrej Consumer Products Limited 2.5 43.0 Total

GICS Sector Breakdown^{1, 3}



Top GICS Sub-Industry¹

Top 10 Holdings³



Colors of Sub-Industry bars correspond to sector chart.

Performance							
	Total Return (%)			Annualized Returns (%)			
	QTD	YTD	1 Year	3 Years	5 Years	10 Years	Since Inception 7/30/2021
BNAIX-Institutional Shares	6.36	6.36	9.42	-	-	-	-6.50
MSCI AC Asia ex Japan Index	2.38	2.38	3.99	-	-	-	-6.17
MSCI AC Asia ex Japan IMI Growth Index	2.75	2.75	2.34	-	-	-	-8.79
Morningstar Pacific/Asia ex-Japan Stock Category	2.02	2.02	2.21	-	-	-	-6.22

The performance data quoted represents past performance. Past performance is no guarantee of future results. The investment return and principal value of an investment will fluctuate; an investor's shares, when redeemed, may be worth more or less than their original cost. The Adviser waives and/or reimburses certain Fund expenses pursuant to a contract expiring on August 29, 2034, unless renewed for another 11-year term and the Fund's transfer agency expenses may be reduced by expense offsets from an unaffiliated transfer agent, without which performance would have been lower. Current performance may be lower or higher than the performance data quoted. For performance information current to the most recent month end, visit baronfunds.com or call 1-800-99-BARON.

BARON NEW ASIA FUND March 31, 2024

Country Breakdown³

	% of Net Assets		% of Ne Assets
Emerging	91.3	Hong Kong	2.6
India	48.6		
China	20.3		
Korea	10.4		
Taiwan	10.1		
Indonesia	1.9		
Developed	6.0		
Japan	3.4		

Top Contributors/Detractors to Performance ²						
BY SUB-INDUSTRIES ¹			BY HOLDINGS			
Top Contributors	Average Weight (%)	Contribution (%)	Top Contributors	Average Weight (%)	Contribution (%)	
Semiconductors	10.20	2.74	Taiwan Semiconductor Manufacturing Company Limited	9.04	2.56	
Diversified Financial Services	3.27	1.41	Jio Financial Services Limited	3.27	1.41	
Wireless Telecommunication Services	5.52	1.22	Zomato Limited	3.26	1.23	

Top Detractors	Average Weight (%)	Contribution (%)	Top Detractors	Average Weight (%)	Contribution (%)
Application Software	1.15	-0.41	Zai Lab Limited	0.63	-0.35
Broadline Retail	4.53	-0.35	HDFC Bank Limited	1.43	-0.32
Biotechnology	0.63	-0.35	PDD Holdings Inc.	1.22	-0.30

1 - The Global Industry Classification Standard ("GICS") was developed by and is the exclusive property and a service mark of MSCI Inc. ("MSCI") and S&P Global Market Intelligence ("S&P") and is licensed for use by BAMCO, Inc. and Baron Capital Management, Inc. (each an "Adviser" and collectively "Baron Capital" or the "Firm"). Neither MSCI, S&P, nor any other party involved in making or compiling the GICS or any GICS classification makes any express or implied warranties or representations with respect to such standard or classification (or the results to be obtained by the use thereof), and all such parties hereby expressly disclaim all warranties of originality, accuracy, completeness, merchantability and fitness for a particular purpose with respect to any of such standard classification. Without limiting any of the foregoing, in no event shall MSCI, S&P, any of their affiliates or any third party involved in making or compiling the GICS or any GICS classifications have any liability for any direct, indirect, special, punitive, consequential or any other damages (including lost profits) even if notified of the possibility of such damages. All GICS structure changes that have occurred since 2016 have been applied retroactively in historical holdings-based analyses, including performance attribution. The Adviser may have reclassifications are not supported by S&P or MSCI. 2 - Source: FactSet PA and Baron Capital. 3 - Individual weights may not sum to the total due to rounding.

Pister: Non-LIS investments may involve additional risks to those inherent including exchange-rate fluctuations, political or economic instability, the im-Risks: Non-U.S. investments may involve additional risks to those inherent in U.S. investments, including exchange-rate fluctuations, political or economic instability, the imposition of exchange controls, expropriation, limited disclosure and illiquid markets. In addition, investments in developing countries may have increased risks due to a greater possibility of settlement delays; currency and capital controls; interest rate sensitivity; corruption and crime; exchange rate volatility; and inflation or deflation. Government actions, bureaucratic obstacles and inconsistent economic reform within the Indian government have had a significant effect on the Indian economy and could adversely affect market conditions, economic growth and the profitability of private enterprises in India.

The Fund may not achieve its objectives. Portfolio holdings may change over time.

Investors should consider the investment objectives, risks, and charges and expenses of the investment carefully before investing. The prospectus and summary prospectuses contain this and other information about the Funds. You may obtain them from the Funds' distributor, Baron Capital, Inc., by calling 1-800-99-BARON or visiting baronfunds. com. Please read them carefully before investing

com. Please read them carefully before investing.

Definitions (provided by BAMCO, Inc.): The MSCI AC Asia ex Japan Index Net (USD) measures the performance of large and mid cap equity securities representation across 2 of 3 developed markets countries (excluding Japan) and 8 emerging markets countries in Asia. The MSCI AC Asia ex Japan IMI Growth Index Net (USD) measures the performance of large, mid, and small cap securities exhibiting overall growth style characteristics across 2 of 3 developed markets countries (excluding Japan) and 8 emerging markets countries in Asia. MSCI is the source and owner of the trademarks, service marks and copyrights related to the MSCI Indexes. The indexes and the Fund include reinvestment of dividends, net of foreign withholding taxes, which positively impact the performance results. The indexes are unmanaged. Index performance is not fund performance. Investors cannot invest directly in an index. Index performance and rankings using its Fractional Weighting methodology. © 2024 Morningstar. All Rights Reserved. The information contained herein: (1) is proprietary to Morningstar and/or its affiliates or content providers; (2) may not be copied, adapted or distributed; (3) is not warranted to be accurate, complete or timely, and (4) does not constitute advice of any kind, whether investment, tax, legal or otherwise. User is solely responsible for ensuring that any use of this information complies with all laws, regulations and restrictions applicable to it. Neither Morningstar nor its content providers are responsible for any damages or losses arising from any use of this information. Past performance is no guarantee of future results. MORNINGSTAR IS NOT RESPONSIBLE FOR ANY DELETION, DAMAGE, LOSS OR FAILURE TO STORE ANY PRODUCT OUTPUT, COMPANY CONTENT OR OTHER CONTENT.

This information does not constitute an offer to sell or a solicitation of any offer to buy securities by anyone in any jurisdiction where it would be unlawful under the laws of that jurisdiction to make such offer or solicitation. This information is only for the intended recipient and may not be distributed to any third party. Not bank guaranteed, may lose value, not FDIC insured.

BAMCO, Inc. is an investment adviser registered with the U.S. Securities and Exchange Commission (SEC). Baron Capital, Inc. is a broker-dealer registered with the SEC and member of the Financial Industry Regulatory Authority, Inc. (FINRA). SUMFS-NEWASIA-INST 3/31/2024